

PREPARED BY Dr.JUSTIN JEYA AMUTHA

# Definition

- Infertility is defined as the inability to conceive within 12 months
- Causes :
- Are age 35 or older and have been trying to conceive for six months or longer
  - Are over age 40
  - Have irregular or absent periods
  - Have very painful periods
  - Have known fertility problems
  - Have undergone treatment for cancer

Men should talk to a doctor if they have:

- A low sperm count or other problems with sperm
- A history of testicular, prostate or sexual problems
- Undergone treatment for cancer
- Small testicles or swelling in the scrotum
- Others in their family with infertility problems

# Types

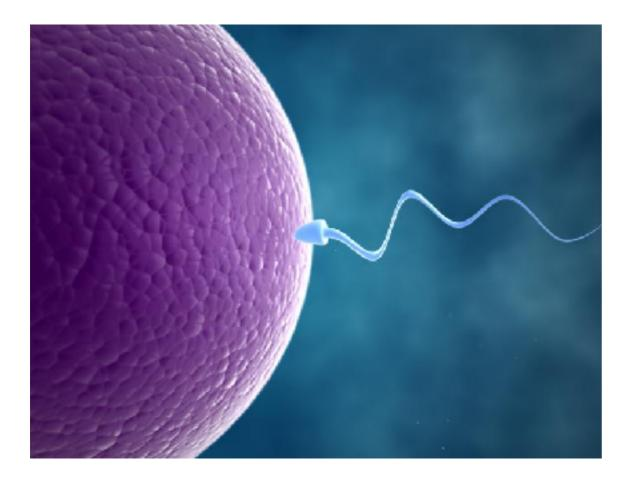
#### There are 2 types of infertility:

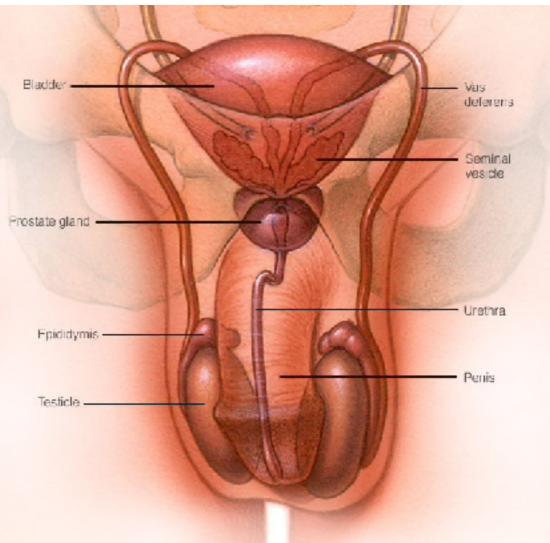
- Primary infertility refers to couples who have not become pregnant after at least 1 year having sex without using birth control methods.
- Secondary infertility refers to couples who have been able to get pregnant at least once, but now are unable.



## CAUSES OF MALE INFERTILITY

- Abnormal sperm production or function
- Problems with the delivery of sperm
- Overexposure to certain environmental factors,
- Damage related to cancer and its treatment,

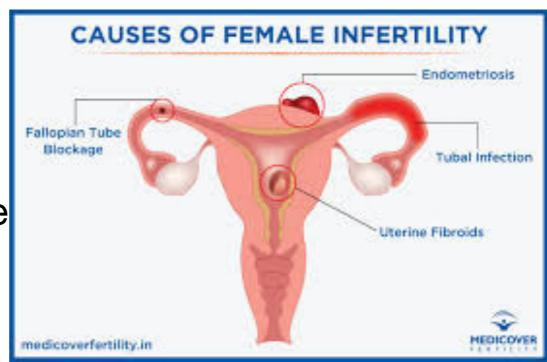




IS WWO ECONDATION FOR MEDIOAL FOLIOATION AND RESEARCH, ALL SIGHTS REPERVED.

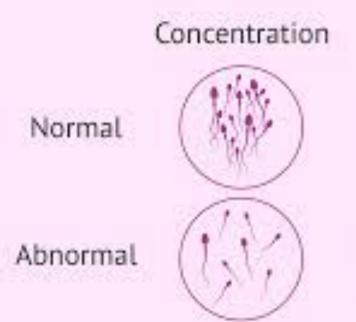
## CAUSES OF FEMALE INFERTILITY

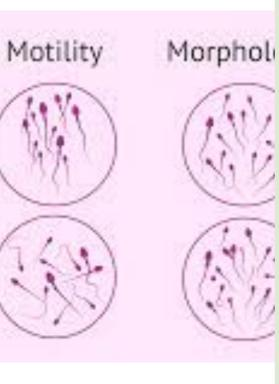
- Ovulation disorders,
- Uterine or cervical abnormalities,
- Fallopian tube damage or blockage,
- Endometriosis
- Primary ovarian insufficiency (early menopause),
- Pelvic adhesions
- Cancer and its treatment
- Endometrial polyps.
- Advancing maternal age
- Tubal occlusion



## **Tests for men**

- 1. Semen analysis.
- 2. Examination of testes and penis
- 3. Hormone testing.
- 4. Genetic testing
- 5..Testicular biopsy.
- 6. Imaging.( USG )





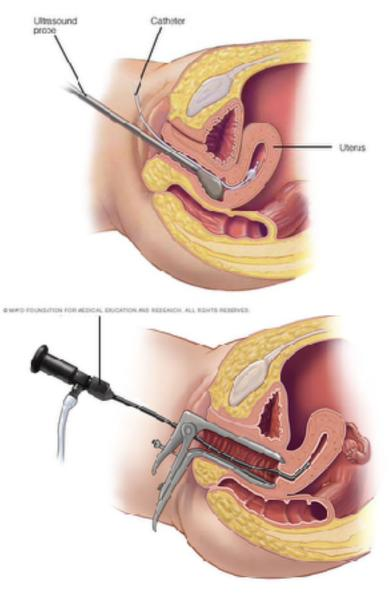
Fructose

Table 12-1 Normal Semen Analysis Ranges	
PROCEDURE	NORMAL RANGE
Liquefaction	Liquefied after 30 minutes
Color	White or grayish white
Viscosity	Viscous
Volume	2.0-5.0 mL
рН	7.2-7.8
Concentration	20-250 million/mL
Agglutination	None
Motility	>60% progressively motile
Penetration	>30 mm
Viability	>75%
Normal morphology	Laboratory dependent (>70%)
Immature forms	<2%
Leukocytes	None to occasional
Red blood cells	None
Epithelial cells	None to few
Bacteria	None
Emerate	11

1+ to 4+

## **Tests for women**

- A. Ovulation testing.
- B.Hysterosalpingography.
- C.Ovarian reserve testing.
- D.Other hormone testing.
- E.Imaging tests
- F. Hysteroscopy.
- G. Laparoscopy.



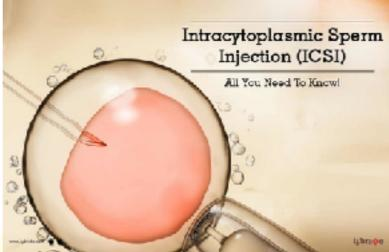
& MARC FOURDATION FOR MEDICAL IDUCATION AND RESEARCH. 4LL RENTSRESEIVED.

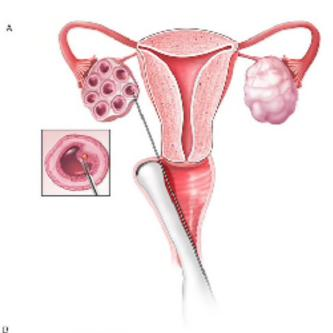
## Treatment

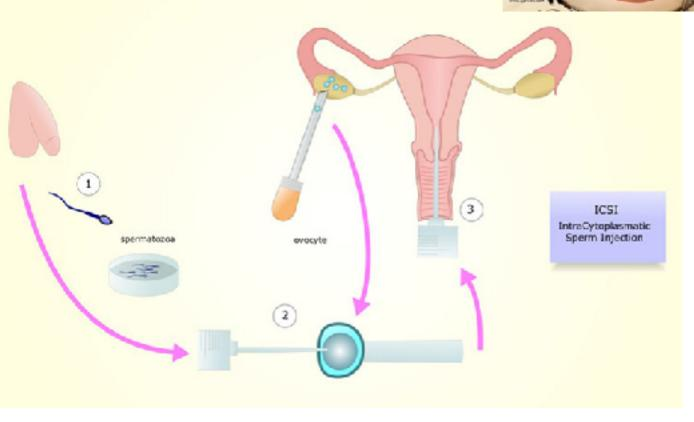
- Eduction
- Medications to induce egg development and ovulation
- Insemination
- IVF (In Vitro fertilization)
- Third party reproduction
- Surgery
- 1. Laparoscopy
- 2. Hysteroscopy
- 3. Abdominal myomectomy

# Assisted reproductive technology (ART)

1. Intracytoplasmic sperm injection (ICSI).

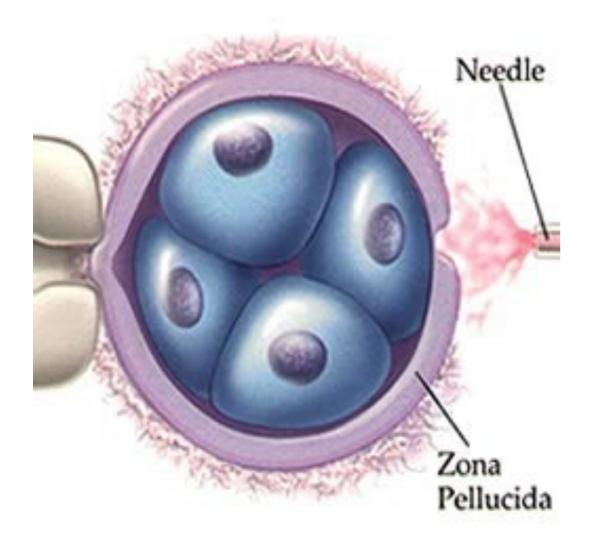


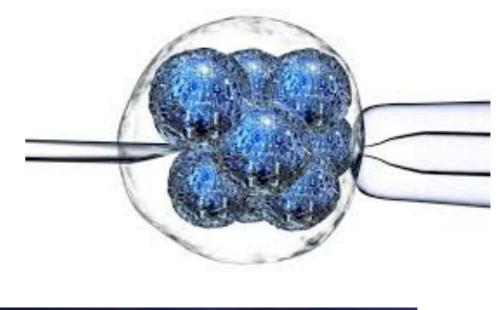







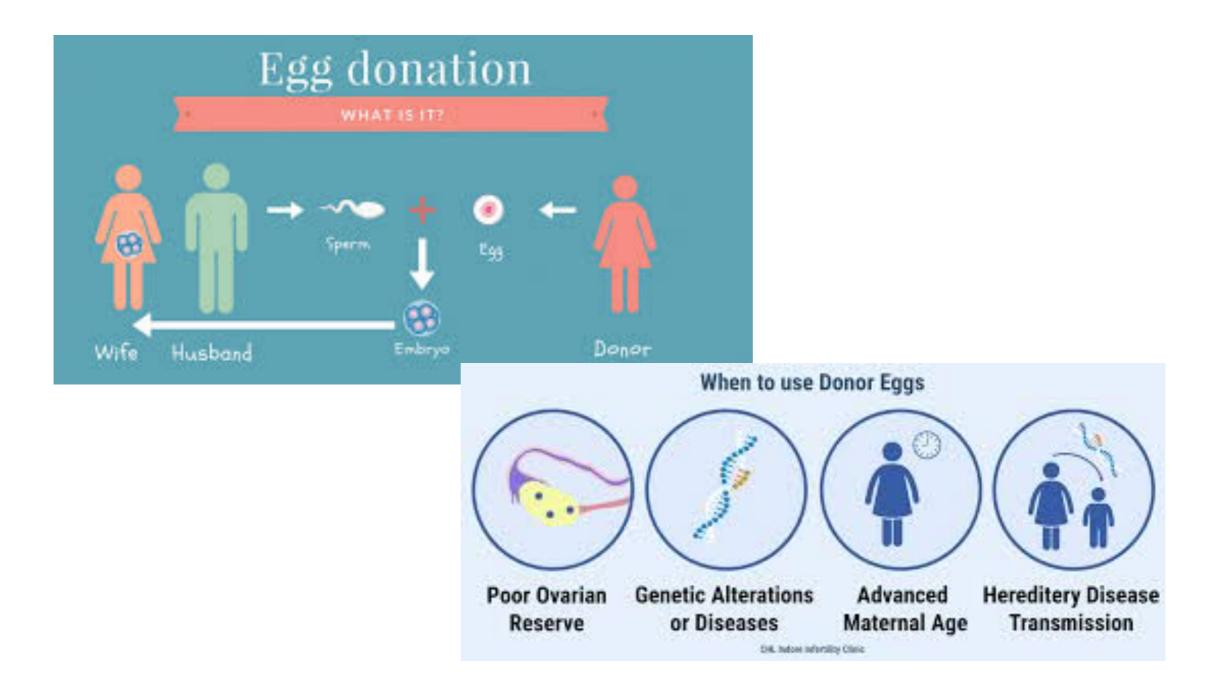
#### 1. **Assisted hatching.**







#### 1. **Donor eggs or sperm.**



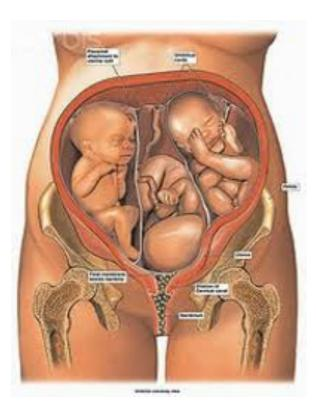


#### Gestational Carrier Surrogacy:

Gestational Carrier Egg Donor

### **Complications of treatment**

- Multiple pregnancy.
- Ovarian hyperstimulation syndrome (OHSS)
- Bleeding or infection.





## PREVENTION OF INFERTILITY

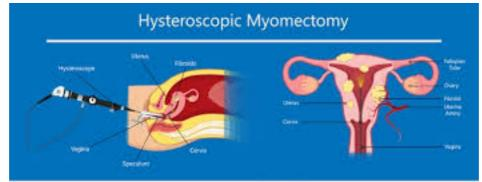
#### • MEN :

- Avoid drug and tobacco use and drinking too much alcohol,
- Avoid high temperatures found in hot tubs and hot baths
- Avoid exposure to industrial or environmental toxins,
- Limit medications that may impact fertility,
- Exercise moderately.

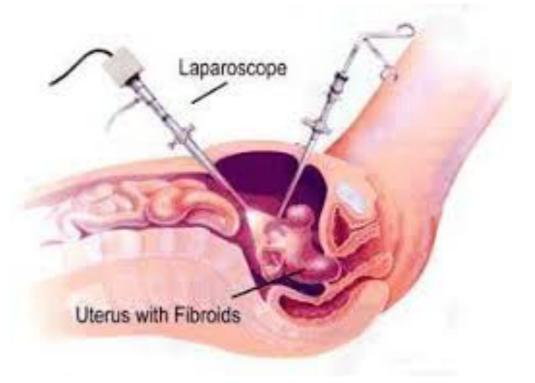
#### • WOMEN :

- Quit smoking
- Avoid alcohol and street drugs
- Limit caffeine.
- Exercise moderately.
- Avoid weight extremes.

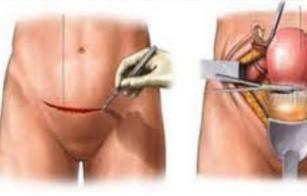
# SURGERY



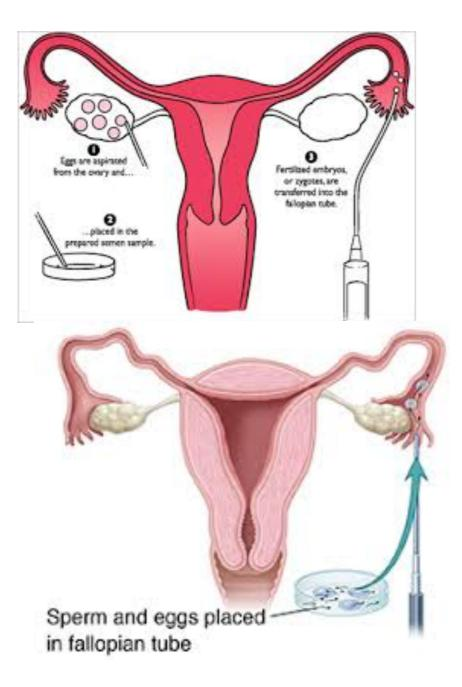
shutterstock.com + 1194708523

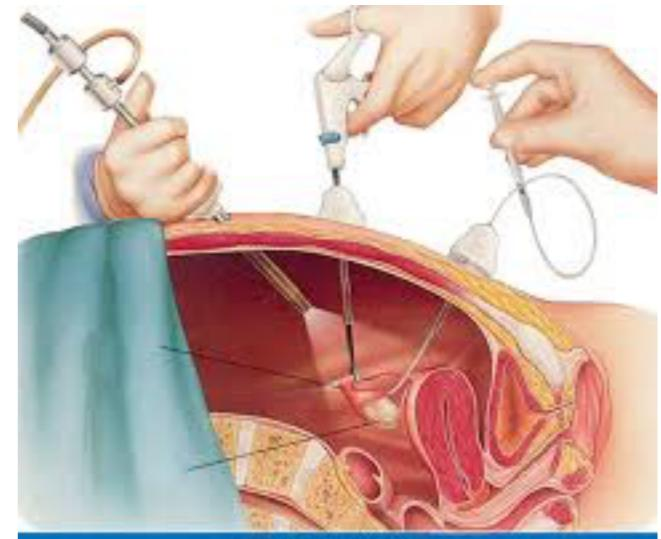


#### **Fibroids Removal Surgery**



## ZIFT





ZIFT Cygote Interfeliopine Transfer

# GIFT

