



Date: 26.03.2018

## TO WHOM SO EVER IT MAY CONCERN

# Project certificate

This is to certify that Mr. Punith S, USN:1AY16MBA52,a student of Acharya Institute of Technology has successfully completed his 10 weeks internship from 15/01/2018 to 24/03/2018 in Bangalore Whees

As the details were provided from the organisation for the establishment of the project titled "A Study On Customer Satisfaction Towards Yamaha Bikes" with the respect to partial fullfillment of requirements of MBA of VTU during the period of internship program with us, he was found punctual and inquisitive.

for BANGALORE WHEEDS

**AUTHORISED SIGNATORY** 

# ACHARYA INSTITUTE

(Affiliated to Visvesvaraya Technological University, Belagavi, Approved by AICTE, New Delhi and Accredited by NBA and NAAC)

Date: 25/05/2018

# CERTIFICATE

This is to certify that Mr. Punith S bearing USN 1AY16MBA52 is a bonafide student of Master of Business Administration course of the Institute 2016-18 batch, affiliated to Visvesvaraya Technological University, Belagavi. Project report on "A Study on Customer Satisfaction Towards Yamaha Bikes" at Bangalore Wheels, Bangalore is prepared by him under the guidance of Prof. Arundathi K L in partial fulfillment of the requirements for the award of the degree of Master of Business Administration, Visvesvaraya Technological University, Belagavi, Karnataka.

Signature of Internal Guide

Signature of HOD
Read of the Department

Department of MBA

Acharya Institute of Technology Soldevanahili, Bengalore-560 107

Signature of Principal

PRINCIPAL

ACHARYA INSTITUTE OF TEURINOLOGY

Soidevanahalli Bandalore-560 107

## DECLARATION

I, PUNITH S bearing USN 1AY16MBA52 hereby declared that the project report entitled "Consumer Satisfaction towards yamha bikes" with reference to "Bangalore wheels" prepared by me under the guidance of Prof. Arundathi, K L faculty of MBA Department, AIT and external assistance by mr.Surendranath .General Manager-Bangalore wheels. I also declare that this project work is toward the partial fulfillment of the university Regulations for the degree of Master of Business Administration by Visvesvaraya Technological University, Belgaum. I have undergone a summer project for the period of ten weeks. I further declare that this project is based on the original study undertaken by me and has not been submitted for the award of any degree/diploma from any other University / Institution.

Place: Bengaluru

Date: 28 0 5 18

Signature of the Student

#### **ACKNOWLEDGEMENT**

Success in any activity is achieved not by an individual's own effort, but with the support of many known and unknown.

I, the undersigned, IV semester student of MBA, Acharya Institute of technology, Bangalore is glad to express my deep sense of gratitude to all the persons connected with the successful completion of this project work. This report is obviously not the result of my work alone, many persons have directly and indirectly involved, without whom this work would not have been accomplished.

I am thankful to **Dr. S C PILLI**, Principal, Department of MBA, **Acharya Institute of Technology, Bangalore** for immense help for the preparation and improvement of this work.

I am thankful to **Dr. G Nijaguna**, HOD, Department of MBA, **Acharya Institute of Technology, Bangalore** for immense help for the preparation and improvement of this work.

My sincere thanks to all the management staff and employees of **Bangalore Wheels**, **Bangalore** for giving the necessary information relevant to this study. I am grateful to **Mr. surendranath**, general manager, under whose guidelines this study was done.

I express my deep sense of gratitude to **Prof. Arundathi K L**, Faculty Member, Department of MBA, **Acharya Institute of technology, Bangalore** for her guidance and continuous untiring support during the course of this project work.

Finally, I acknowledge with thanks to the co-operation and support extended to us by the respondents who helped in successful completion of this project work.

**PUNITH S** 

(1AY16MBA52)

# TABLE OF CONTENTS

CHAPTER	CHAPTERS		
NO.			
	EXECUTIVE SUMMARY	1	
1	INTRODUCTION		
	1.1 introduction	3	
	1.2 Industry Profile	3-4	
	1.3 Company profile	4-5	
	1.4 Vision, Mission, Goals and Quality policy	5	
	1.5 Product and Service Profile	6-15	
	1.6 Area of Operations	16	
	1.7 Insfrastructure facilities	16	
	1.8 Company competitors	17	
	1.9 Swot Analysis	17-18	
	2.0 Future growth and prospects	18	
	2.1 Financial statements	19-20	
2	THEORETICAL BACKGROUND AND LITERATURE		
	REVIEW		
	2.1 Theoretical background	22	
	2.2 Review of Literature	22-26	
3	RESEARCH DESIGN		
	3.1 Statement of Problem	28	
	3.2 Need for the study	28	
	3.3 Objective of the study	28	
	3.4 Scope of the study	29	
	3.5 Research Methodology	29-30	

	3.6 Limitations of the study	30
4	DATA ANALYSIS AND INTERPRETATION	32-55
5	SUMMARY OF FINDINGS, SUGGESTIONS AND CONCLUSION	
	5.1 Findings	57
	5.2 Suggestions	58
	5.3 Conclusion	58-59
	BIBLIOGRAPHY	
	ANNEXURE	

# LIST OF TABLES

TABLE	TITLES	PAGE NO.	
NO.			
4.1	Table showing Age group of the respondents.	32	
4.2	Table showing Monthly income.	34	
4.3	Table showing Occupation	36	
4.4	Table showing the color of Yamaha bike.	38	
4.5	Table showing Customer knowing about Yamaha bikes	40	
4.6	Table showing Customer opinion about Yamaha .	41	
4.7	Table showing the first owner of the bike	42	
4.8	Table showing the Factors considering after the first service.	43	
4.9	Table showing the Customer opinion after many service.	44	

4.10	Table showing Buying influence of customer.	46
4.11	Table showing Price opinion of respondents on Yamaha bikes	47
4.12	Table showing Customer satisfaction about the technology of Yamaha.	48
4.13	Table showing Performance of the Yamaha bikes	49
4.14	Table showing is yamaha bikes suitable for off road journey	50
4.15	Table showing Any problem in Yamaha bikes .	51
4.16	Table showing expectation from the service center	52
4.17	Table showing Convenient timing of service station	53
4.18	Table showing About the service provider listens to the complaints.	54
4.19	Table showing greeting of customers by employees and staff\	55
	Balance sheet	19-20

# LIST OF GRAPHS

GRAPH.	TITLES	PAGE NO.	
4.1	Graph showing Age group of the respondents.	33	
4.2	Graph showing Monthly income.	35	
4.3	Graph showing Occupation	37	
4.4	Graph showing the color of Yamaha bike.	39	
4.5	Graph showing Customer knowing about Yamaha bikes	40	
4.6	Graph showing Customer opinion about Yamaha .	41	
4.7	Graph showing the first owner of the bike	42	
4.8	Graph showing the Factors considering after the first service.	43	
4.9	Graph showing the Customer opinion after many service.	45	
4.10	Graph showing Buying influence of customer.	46	
4.11	Graph showing Price opinion of respondents on Yamaha bikes	47	
4.12	Graph showing Customer satisfaction about the technology of Yamaha.	48	
4.13	Graph showing Performance of the Yamaha bikes	49	
4.14	Graph showing is yamaha bikes suitable for off road journey	50	
4.15	Graph showing Any problem in Yamaha bikes .	51	
4.16	Graph showing expectation from the service center	52	
4.17	Graph showing Convenient timing of service station	53	
4.18	Graph showing About the service provider listens to the complaints.	54	
4.19	Graph showing greeting of customers by employees and staff\	55	

# LIST OF FIGURES

1.1	YAMAHA FASCINO	6
1.2	YAMAHA FZ25	7
1.3	YAMAHA YZF R14	7
1.4	YAMAHA RFZ R15F	8
1.5	YAMAHA RAY Z	9
1.6	YAMAHA FZ FI	10
1.7	YAMAHA FAZER FI	10
1.8	YAMAHA FZ	11
1.9	YAMAHA YZF R3	12
1.10	YAMAHA SZ-RR	13
1.11	YAMAHA ALPHA	13
1.12	YAMAHA FZI	14
1.13	YAMAHA FZS	15

## **EXECUTIVE SUMMARY**

Project report on "A study on customer satisfaction towards Yamaha". Before internship there are many questions in mind and internship helped to clear all those questions and doubts.

To know the satisfaction level of customers towards Yamaha bikes, to learning the level of customer satisfaction, to understand the various factors which give customer satisfaction after the buying of bikes, to assess the reasonable period taken to delivery service at Bangalore wheels. to understand about Yamaha bikes with regard to the specific customer opinion, To assess the satisfaction of the customer towards Bangalore wheels.

The marvelous evolution of Indian economy helped the development of two wheeler market. As of now more and more and more organizations came to the Indian market with progressive technology. They gave equal important to safety, design, performance and durability. Yamaha is able to compete with them in all these fields and it has a good and reliable brand image in the mind of the customer.

# CHAPTER – 1 INTRODUCTION

## 1.1 INTRODUCTION

My internship project report is on the topic 'A study on customer satisfaction towards Yamaha bike'. I have completed my internship in Bangalore wheels. (Yamaha bike showroom). previous to my internship in Bangalore wheels, there having many questions were in my mind regarding the how the showroom manages the customer, and also the questions about the Yamaha bikes are satisfying the customer.

The internship provides a realistic advantage to the college student. To gain the knowledge and experience towards the chosen matter. Internship presents how theoretical knowledge which observes on the working field.

#### 1.2 INDUSTRY PROFILE:

The world's automakers face a rate of alteration unlike that the any other time in the industry's past. Digitalization, connectivity, increasing powertrain technologies, tougher regulations, and shifts in the buyer attitudes have shaped a unprecedented challenges as well as opportunities. In pursuit of the sales development, international automakers have invested deeply in the emerging markets, but slower demand, especially in the China, has highlighted the risks of the investments. Exactly assessing economic conditions in specific markets has become more significant than ever for automakers.

Annual global sales of the light vehicles, which include the passenger cars and lights trucks, total about 80million, According to the data compiled by Scotiabank. Industry watchers expect global light vehicle sales to increase slightly more than the 3% in 2018. Demand in China will lead to global growth but is slowing amid a cooling economy. Strong economic growth and rising average vehicle age in the North America and in Europe are expected to help drive moderate sales growth. Leading countries for car manufacturing include China, Germany, Japan, South Korea, and the US. Unit sales are highest in China, North America, and Western Europe.

**History of the automobiles:** 

History of the automobile industry first origin in the year 1769 it was the formation of steam

engine. In the year 1806 the very first case powered by an inside combustion engine running

on gas fuel arrived in 1885 introduction of ubiquitous modern gasoline or petrol filled internal

combustion engine, In the 20<sup>th</sup> century first introduced the power electric cars.

History of the bikes era begins in the  $2^{nd}$  semi of the 19th centuries. Bikes are the most sink

from the "safety cycles" the bicycle with the rear and front wheels of the same size and the

pedal head of the mechanism to ride the rear wheel. Despite some previous benchmarks in its

Evolution, the motorcycle is the very less rigid birth that can be found back to a single machine

or idea.. Instead of the idea seems to have occurred to high engineers and inventors in Europe

at around the same period.

1.3 Company profile:-

Yamaha motor Pvt Ltd as made up in India in the year 1985 as the joint venture in the year

2001, in august Yamaha motor company limited has became a 100(%) percent subsidiary in

2008 Mitsui and company has made an contract with Yamaha company to turn out to be a joint

investor in India.

Yamaha motor company is extremely customer-driven and has a universal network of over

2300 customer touch point and it was with the 500 dealers.

Type

public company.

Industry

Automobiles industry.

Predecessor

YAMAHA MOTOR PVT LTD.

Headquarters(HQ) - Iwata and Japan

Key persons

Hiroyuki Yanagi

4

Product - Automobiles

Returns - 410.4 Billon JPY

Net income - 22.9 Billion JPY

# 1.4 MISSION, VISION, AND GOALS

VISION MISION AND VALUES OF THE COMPANY

**VISION:** To be a leader in the market.

MISION: To attain better level of service to buyers.

**VALUES:** To buyer forced behavior carrying for the buyer integrity.

# 1.5 PRODUCT AND SERVICE PROFILE

# Figure 1.1 Yamaha fascino:



- 66-KM per ltr.
- Category: moped.
- 113 CC MOTORCYCLE.
- Top speed is 80 KMPH.
- Petrol engine.
- Transmission: automatic.
- Engine kind: Air-cooled, four-stroke, two-valve.
- Best range.
- Front and rear break type dump.

# Figure 1.2 Yamaha Fz 25:



- 43-KM per ltr.
- 249 CC bike.
- Power: 20.9 per sec.
- 8000 revolution per minute.
- Engine kind: Air-cooled, four-stroke, two-valve, Single cylinder
- Brake: front and rear disk.
- Best range.
- Analog meter.

Figure 1.3 Yamaha YZF R14:



# **Specifications:**

- 40-KM per ltr.
- Kind: bike
- 149 CC bike.
- Top speed is 131 KMPH
- Power 16.8 per sec.
- 8500 revolution for each minute.
- Engine kind: Air-cooled, four-stroke, four-valve, Liquid-Cooled Single Cylinder
- Brakes :front and rear disk.
- Best in mileage.
- Analog meter.

# Figure 1.4 Yamaha RFZ R15F:



- 45-KM per ltr.
- Kind: motorcycle
- 149 CC bike.
- Top speed is 130KMPH
- Power:16.8 per sec.

- 8500 revolution per minute.
- Engine kind: liquid-cooled, four-stroke, four-valve.
- Brakes :front and rear disc.
- Best mileage.
- analog meter

# Figure 1.5 Yamaha RAY Z:



- 66-KM per ltr.
- Kind: moped
- 113 CC bikes.
- Top speed :86KMPH
- Power: 7.1per sec.
- 7500 revolution per minute.
- Engine kind: air-cooled, four-stroke, liquid-valve cylinder.
- Brakes: front and rear drum
- Best mileage.
- Analog meter

# Figure 1.6 Yamaha FZ FI:



# **Specifications:**

- 45-KM per ltr.
- Kind: motorcycle.
- 149 CC.
- High speed is 112KMPH.
- Power:13.8 per sec.
- 8000 revolution per minute.
- Engine kind: Air-cooled, four-stroke, two-valve.
- Brakes :front disc and rear drum.
- Best mileage.
- analog meter

# Figure 1.7 Yamaha Fazer FI:



# **Specifications:**

- 42-KM per ltr.
- kind:motorcycle.
- 149 CC bike.
- High speed is 121KMPH
- Power 14.8 per sec.
- 8500 revolution per minute.
- Engine kind: Air-cooled, four-stroke, two-valve.
- Brake:front disc and rear drum.
- Best mileage.
- Analog meter.

## Figure 1.8 Yamaha:



- 51 KM per ltr.
- Kind: motorcycle.
- 149 CC bikes.
- high speed is 107KMPH.
- Power 13.1 per sec.
- 8500 revolution per minute.

- Engine kind: Air-cooled single cylinder, four-stroke, two-valve.
- Brakes:front disc and rear drum.
- Best range.
- Analog meter.

## Figure 1.9 Yamaha YZF R3:



- 24 KM per ltr.
- Kind :motorcycle.
- 321 CC bike.
- High speed is 188KMPH.
- Power 41.4 BHP.
- 17500 revolution per minute.
- Engine kind :two cylinders, liquid cooled, four-stroke, four-valve.
- Brakes: front disc and rear disc.
- Analog meter.

# Figure 1.10 Yamaha SZ-RR:



# **Specifications:**

- 50 KM per ltr.
- Kind: motorcycle.
- 149 CC bikes.
- High speed is 105 KMPH.
- Power 12.1 per sec.
- 7500 revolution per minute.
- Engine kind: Air-cooled, four-stroke, two-valve.
- Brakes: front disc and rear drum.
- Best range.
- Analog meter.

# Figure 1.11 Yamaha Alpha:



# **Specifications:**

- 66KM per ltr.
- Kind :moped.
- 113 CC bikes.
- High speed is 85KMPH
- Power 7.1per sec.
- 7500 revolution per minute.
- Engine kind: air-cooled, four-stroke, two-valve cylinder.
- Brakes:front and rear drum.
- Best range.
- Analog meter

# Figure 1.12 Yamaha FZI:



- 21 KM per ltr.
- Kind: motorcycle.
- 998 CC bikes.
- High speed is 255KMPH.
- Power 148 BHP.

- 11000 revolution per minute.
- Engine kind: liquid-cooled double cylinder, four-stroke, five-valve.
- Brakes :front disc and rear disc.
- Digital meter.

## Figure 1.13 Yamaha Fz:



- 50 KM per ltr.
- Kind: motorcycle
- 153 CC bikes.
- High speed is 117KMPH
- Power 14 per sec.
- 7500 revolution per minute.
- Engine kind:Air-cooled, single cylinder, four-stroke.
- Brakes: front disc and rear drum.
- Best range.
- Analog meter.

## 1.6 AREAS OF OPERATION

Company has been functioned in the different nations they are:

- 1. PAKISTAN.
- 2. INDONESIA.
- 3. THAILAND.
- **4.** MALASIA.
- **5.** PHILIPPINE.
- **6.** TAIWAN.
- 7. COMBBODIA.
- 8. CHINA.
- **9.** AUSTRALIA.
- 10. NEWZELAND.
- 11. SINGAPOOR.

## 1.7 INSFRASTRUCTURE FACILITIES

BANGALORE WHEELS has a modern showroom to the sell Yamaha bikes and equipped workshop to provide service. Bangalore wheels is authorized dealership with the Yamaha motor private limited. Today Bangalore wheels has expanded with showrooms.

- Modern fast class audio visual in the waiting room
- Good large discussion room.
- Test drives are provided.
- Display board are provided

## 1.8 COMPANY COMPITATORS

- HERO.
- Honda.
- Bajaj.
- TVS.
- Royal Enfield.

## 1.9 SWOT ANALYSIS

STRENGTH, WEAKNESS, OPPORTUNITIES AND THREATS.

## **Strengths:**

- ✓ Yamaha and their quality and customized product.
- ✓ Yamaha firm has 40k workers.
- ✓ High level of marketing.
- ✓ Promoting circulation of the Yamaha bikes through international.
- ✓ It was one of the significant brand moto GP and world superbike.
- ✓ Yamaha is producing 50 to 1900 cc bikes.
- ✓ It has reached the organization by a great degree.
- ✓ Innovative offer and scheme are provided.

#### Weakness:

- ✓ Yamaha R1 are entirely costly
- ✓ Street safety is less.
- ✓ Extra parts of the Yamaha motorcycles are costly.

## **Opportunities:**

- ✓ Promoting eco-friendly bikes designed to less pollution
- ✓ A segment of two wheeler is a fast rising industry.
- ✓ Motorcycle export is limited that is the international market is untapped.

## **Threats:**

- ✓ Hard race in India as well as international products.
- ✓ Government policies & rules.
- ✓ Public transport by govt. is straight affective.

## 1.10 FUTURE GROWTH AND PROSPECTS

The Bangalore wheels are dedicated toko management to provide employees with a friendly, creative and challenging work environment. They have moved from grades and incentives to other steps. The Bangalore Wheel aims to provide a higher level of customer satisfaction and good service to customers

# 1..11 FINANCIAL STATEMENT

Period Ending	12/31/2017	12/31/2016	12/31/2015
Current Assets	12/31/2017	12/31/2010	12/31/2013
Cash And Cash	156 624 000	125 525 000	107 (17 000
Equivalents	156,634,000	135,525,000	107,617,000
Short Term	_		
Investments			
Net Receivables	313,851,000	292,132,000	279,415,000
Inventory	307,628,000	294,289,000	310,768,000
Other Current Assets	76,905,000	72,997,000	103,607,000
Total Current			
Assets	855,018,000	794,943,000	801,407,000
Long Term	188,620,000	150,915,000	105,027,000
Investments	100,020,000	120,712,000	100,027,000
Property Plant and Equipment	347,997,000	350,668,000	341,075,000
Goodwill	_		_
Intangible			
Assets	11,173,000	8,658,000	7,518,000
Accumulated			
Amortization	-	-	-
Other Assets	13,037,000	13,592,000	50,209,000
Deferred Long			
Term Asset	13,035,000	12,516,000	12,362,000
Charges	1 415 045 000	1 210 77 ( 000	1 207 226 000
Total Assets	1,415,845,000	1,318,776,000	1,305,236,000
Current Liabilities			
Accounts	154 600 000	1.42.700.000	145,007,000
Payable	154,689,000	143,789,000	145,087,000
Short/Current			
Long Term	353,490,000	364,381,000	410,147,000
Debt			
Other Current	142,578,000	135,440,000	124,139,000
Liabilities Total Current			
Liabilities	502,153,000	474,621,000	540,620,000
Long Term	1.2.2.0.000	101.010.000	150 205 005
Debt	162,569,000	181,960,000	150,295,000
Other Liabilities	85,891,000	86,790,000	82,621,000
Deferred Long			
Term Liability	-	-	-
Charges			
Minority	42,430,000	41,238,000	40,910,000
Interest Negative			
Goodwill	-	-	-
Joodwiii			

Total Liabilities	750,613,000	743,371,000	773,536,000
Stockholders'			
Equity			
Misc. Stocks			
Options	-	-	-
Warrants			
Redeemable			
Preferred Stock	-	-	_
Preferred Stock	-	-	-
Common Stock	85,797,000	85,797,000	85,782,000
Retained	513,182,000	434,361,000	390,559,000
Earnings	313,162,000	434,301,000	390,339,000
Treasury Stock	-50,839,000	-60,703,000	-60,249,000
Capital Surplus	74,662,000	74,712,000	74,698,000
Other			
Stockholder	-50,117,000	-59,989,000	-59,540,000
Equity			
Total			
Stockholder	622,802,000	534,167,000	490,790,000
Equity			
Net Tangible	611,629,000	525,509,000	483,272,000
Assets	011,029,000	323,309,000	463,272,000

# CHAPTER – 2 CONCEPTUAL BACKGROUND AND LITERATURE REVIEW

#### 2.1THEORECTICAL BACKGROUND OF THE STUDY

It is the study to attract the customers towards the Yamaha showroom by satisfying the expectations of the customers and also understanding the demand and thinking, etc. main aim is how to satisfy and to make feel better at showroom and also helps to use all the data for future perspective to improve satisfaction level.

Customer satisfaction is the key to business to earn the profit and to obtain the market leadership. The term indicates it is group of client that are inquisitive about the resource **According to the Philip Kotler,** "A market contains of all the possible customer of distribution a particular need or a want who is willing and able to engage in exchange, to satisfy the need or want".

According to courno, "The Economists is recognized by the term market, not by any specific market place in which things are bought and vended, but the full of any region in which purchaser and vendor are in such a free intercourse with one other that the prices of the same goods tend to be at equity and quickly".

**According to Pyle,** "The Market contains both the place and area in which venders are in the free competition with one another"

So, the extent of the market depends upon worth of person WHO has the unjoyful wants, is doubtless skilled of playacting the exchange.

## 2.2 REVIEW OF LITERATURE

## Ajzen & Hassn (1991).

In this study this function is one of the most familiar of Sidgwick, the practical is really based on the moral theory of utilitarianism, in this study of customer satisfaction the consumers behavior is entirely based on usefulness function when the choice rotates around the amount discomfort or pleasure in carries.

## Bhatnagar (2000).

In the findings of the author has inspected that the consumers satisfaction many time influenced by the availability of consumer goods and services, the delivery of quality buyers goods and service has established a major concern of all trades. Consumer satisfaction is typically known as a post-consumption finding judgment concerning an exact goods or service.

## Bousch & Homer (1988).

In this findings Author designed about the trustworthy buyers satisfaction. True customers are those who buys same brand goods in their shopping everytime. They never bothered about the value because they knew about quality will be maintained according to the price of the product. A faithful customer is more important than 10 new customers to the company.

## Csikszentmihalyi (2000).

In this findings of the author inspected that there are a connection between brand structure and the consumer satisfaction about the product. It is agreed because if the grade of consumer increase, the brand price increase and the degree of consumer satisfaction reduce then usually brand value will reduce. It is related to each other.

## Dailey & Fmi (2000).

In the findings, author has inspected that evaluation reduced that the consumption experience was at smallest as better as it was supposed to be in the customer's attitude towards the product.

## D'essenc (2001).

In this study, the author has studied about the position of the consumer attitude, Which is very significant in gaining the customers, and this procedure is also known as the customer relationship management.

## Donthu & Garcia (1999).

In this study ,the author has well-defined that the influencing the buying process of the customers, for eg, friends, relatives, media, and ads. These kinds of factors impact the customer to buy the products. These are the solid forces which make potential buyer.

Harrison & Albertsons (2001). In this study, we can sign the worth of consumer's response to the assessment of the perceived discrepancy between past expectations and the definite performance of the goods and services as perceived after its consumption.

## Heng patrick & Low kim (2006).

In this study,the author has analyzed that buyers satisfaction is influenced by the obtainability of consumer goods and services, The provision of excellence of buyers service has developed a main. the worry of all businesses. Consumer satisfaction is naturally defined as a post-consumption evaluative ruling concerning a exact goods or service.

## Hoffman & Novak (1996).

In this study, the author has examined the grade of consumer prospects toward a exact brand. Hence the consumer prospects differ from one brand to another. So, we have to sort out our customer expectations.

#### Hsiao H L (2010).

In this study, The author has examined the post-acquisition attitude of client.in the time of purchase buyers boldness is positive but after the purchase, the attitude may turn into an negative and then it primes to dissatisfaction.

## Kim & Karpova (2010).

In this study, the author had explained the publicity skills to the sellers to gain the new customers to improve the sales volume. If the volume of the sales increases than mechanically profit will also increase.

## Lorek (2001).

In this study ,the author has provided a meaning for 'consumer' upon two approaches: With the location to trustworthiness, "A consumer is the being who measures the quality of the products and services" and on the process-oriented approach, "the customer is the existence or group that obtains the effort output".

## Mcgraw Hill (1999).

In this study, the author has examined the buying behavior of buyer which helps to make selling plans from the seller or from the company and he defines gratification as, "The buyer's cognitive state of being sufficiently or inadequately rewarded for the expenses undergone"

## Mohammad Amin (2009).

In this study,the author has examined the psychological factors convincing in fulfillment of the product and services. The summary psychological state results in when the reaction surrounding disconfirmed prospects is coupled with. consumers' prior feelings about the investing experience.

## Mowen & Minor (1998).

In this study authors have examined the association between the product selections and the new product development course. Authors have also examined the major key subjects in the course of new creation presentation process.

## Monroe & Dodds, (1988).

In the study the authors have examined the success issues of the product launch and tactics. outlines and marketing are to be done while making product launch to the market. Authors also studied about the product putting, targeting for the success and innovativeness of the product presentation.

## **Quelch & Klein (1996).**

In the study,the authors have studied about the unsafe factors which are complex in the new product introduction with reference to the IBM AS/400 products. Authors also deliberate about the pre-launch and post-lunch policies for the goods do well in the market.

## Raman Swati & Radhika Neela (2005).

In this study,the author has inspected about the product launch of the medicinal product to the market. Strategic grounding for the launch and work in a loan for the launch of the formation are important for the new product presentation course. Author has also inspected the insight change about the goods in market and potentials of changing the perception to the product.

## Roy Subhadip (2005).

Has provided an exhaustive segment wise commentary on the subject. He has also dealt with the role of nationwide and international consumer organizations in consumer protection.

## Thathoo Rahul & Kacheria Rahil (2007).

In this study the author has Studied argued that now a days businesses hope to reach profitability more quickly, and faster way to reach universal brand awareness is through online channels.

## Torkzadeh & Dillion (2010).

The book exposes the main subjects in customer law and summarizes the standards governing and they have also reflected the rules of governing customer contacts and policies minimizing these rules.

# CHAPTER – 3 RESEARCH DESIGN

#### 3.1 STATEMENT OF THE PROBLEM.

A Study on "CUSTOMER SATISFACTION TOWARDS YAMAHA BIKES"

The topic is designed to improve customer satisfaction towards product and services at Banglore Wheels. The research is also directed towards finding various factors causing satisfaction and dissatisfaction towards the various services rendered by BANGALORE WHEELS OF YAMAHA BIKES. How can company could improve its marketing strategies to improve the customer satisfaction level.

#### 3.2 NEED FOR THE STUDY.

The main need to study about company is to know the company is satisfying the customer needs and whether customer are satisfying with the service or not. This research study will improve the customer service of the company.

- It helps to determine the post-purchase feedback of buyer to improve the delivery and service of the product.
- It is a process of studying buyer satisfaction.

It helps to figure long-term connection with customer

#### 3.3 OBJECTIVES OF THE STUDY

- To understand the satisfaction level of buyer towards Yamaha bike.
- To know the level of the buyer satisfaction.
- To know about diverse brands of the similar bikes sold in the area.
- To study the marketing strategy.
- To know about Yamaha motorcycles with regards in the specified customer view.

#### 3.4 SCOPE OF THE STUDY:

This study is directing towards providing Yamaha Motors with an insight into the success of as well as the buyers response and consciousness towards the brand, products, and services of the Yamaha.

The information will be analyzed and presented in a simple and in a exact way on the basis of which pertinent recommendations have been made to the firm to improve the services, policies, and strategies of the company.

- From the study, we can recognize the market of the other competitors and consequently formulate a strategy to enhance the market.
- The study is exclusively conducted to collect the information about our customer satisfaction towards Yamaha.
- The study is concerned only with Yamaha buyers.

## 3.5 <u>RESEARCH METHODOLOGY</u>:

#### **Descriptive research:**

This study is answering numerous question start with what, who, where, how and when this research is very hard as well as it estimate eminent degree of high qualified skills understand and answer the problem. In this study,I have used descriptive research design to the conduct a survey on customer satisfaction towards the Yamaha bikes at bangalore wheels.

#### Sampling plan:-

#### > Sample size

It is considered as a part of the population from Bangalore city at Bangalore wheels (Yamaha bikes showroom) and the sampling size is 100. It is a study of the attitude and the characteristics of people of a sample, rather than all the size of the population. Thus the sample preparation is the most important factor of the project.

## > Sampling techniques:

The sampling techniques are the convenience sampling technique those are obtained by selecting population unit for the study. This study refers to the people being examine those are selected neither by probability nor by finding.

#### **Tools used for sampling:**

Graphical percentage analysis.

#### **Data collection method:**

The data will be collected by 2 mrthods, primary and secondary data.

#### **Primary data:**

The primary data are collected from Yamaha bikes users who has purchased their vehicles from the banglore whells and it is also collected by the help of the questionnaires. The respondents are only just 100 members, interview by the personal method to help the more effective study on the customer satisfaction towards Yamaha bikes. The questions are in the form of both open ended and close ended.

#### **Secondary data:**

The secondary information will be collected by the help of yamaha showroom brochure, journals, book in the libraries and by checking the form of a various employee in the organization.

#### 3.6 LIMITATION OF THE STUDY

- Less number of respondents is taken for the study.
- Lack of response by th
- 2e respondents to the study.
- The fast moving lifestyle of buyers may adversely affect this research.
- It is just determined only in the Bangalore.

# CHAPTER – 4 ANALYSIS AND INTERPRETATION

#### Age group of the respondents.

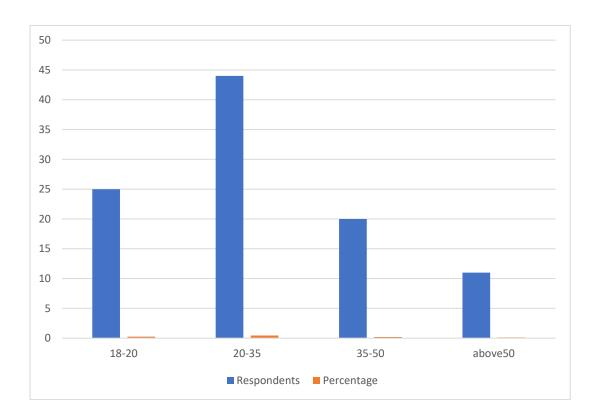
Table no. 4.1 Age group of the respondents.

Particulars(age)	No. of respondents	Percentage(%)
18-20	25	25
20-35	44	44
35-50	20	20
50 above	11	11
	100	100

## **Analysis:-**

The above table shows that the age groups between the 18 to 20 years respondents are 25%, 44% of the respondent are in the age group of 20-35 years, the age group between the 35-50 year respondents are 20% and the 11% of respondent are the age group of 50 years and above.

## Chart number: 4.1 Age group of the respondents.



## **Interpretation:**

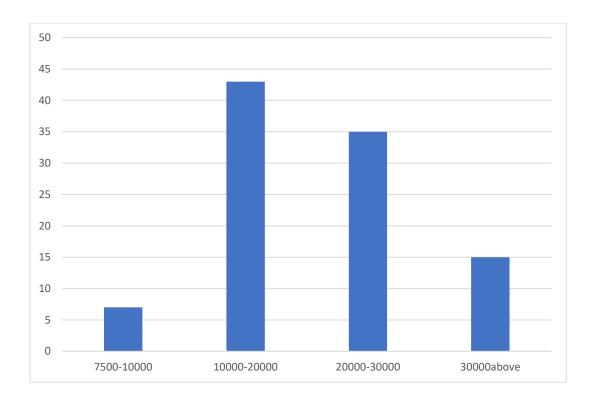
In the above table out of the 100 respondents, the majority of the respondents are in the age group of 20-35 years.

Table no 4.2 Monthly income.

Monthly income(MI)	No of respondents	Demonstrate (0/)
Monthly income(MI)	No. of respondents	Percentage(%)
Rs7500 – 10000	7	7
Rs10000 – 20000	43	43
	43	43
Rs20000 - 30000	35	35
Rs30000 above	15	15
	100	100

The above table shows that the monthly income of respondents, The income group of the Rs 7500-10000 respondents are 7%, income group between Rs10000-20000 respondents are 43%, 35% of the respondents are in the income group between the Rs20000-30000 and 15% in the income group Rs 30000 and above.

## Chart no 4.2 Monthly income.



## **Interpretation:**

It has found that the majority of respondents are in group between the Rs 10000-20000 aiming this segment with the promotional events will help to increase the sales.

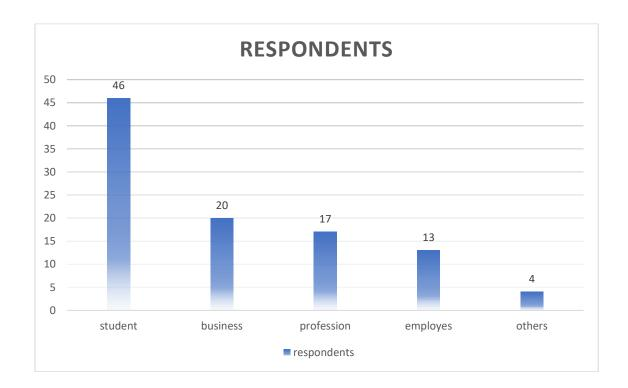
## Table no. 4.3 Occupation.

Occupation	No. of respondents	Percentage(%)
Student	46	46
Business	20	20
Profession	17	17
Employes	13	13
Other	4	4
	100	100

## **Analysis:**

This above table examined that out of 100 respondents the 46% are the students, 20% respondents are the who running a business, 17% respondents are the professions, 13% are the employees, and the other occupations are the 4%.

## Chart no. 4.3 Occupation.



## **Interpretation:**

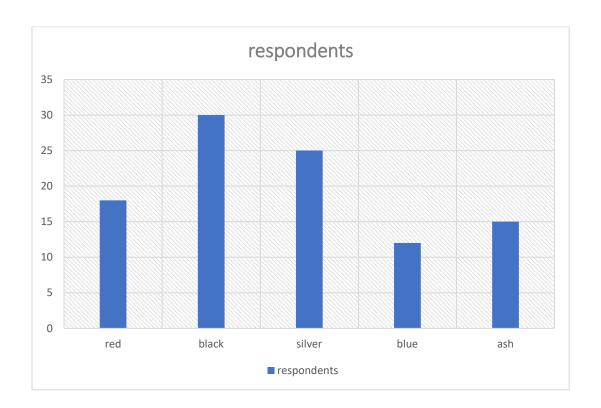
The majority respondents are the students, in this diagram students are the most intrested to ride a bike. Here the target customer for showroom is student.

Table no. 4.4 The color of Yamaha bike.

Colour	No. of respondents	Percentage(%)
Red	18	18
Black	30	30
Silver	25	25
Blue	12	12
Ash	15	15
Total	100	100

In the above table shows out of the 100 respondents the 30% of customers are selecting the black color bike,25% of respondents are moving to the silver color,15% of respondent chooses the ash color and 12% of respondents are choose the blue color bikes and 18% respondents go for red.

Chart no. 4.4 The color of Yamaha bike.



## **Interpretation:**

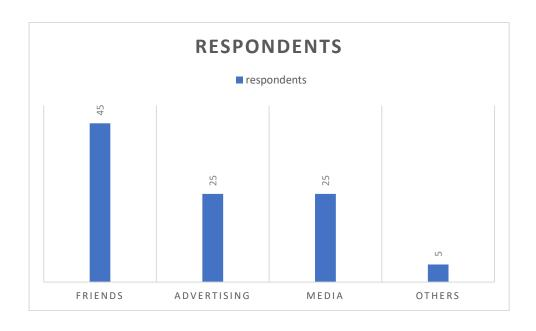
Most of the clients are interested in purchasing the black and silver color bike.

Table no. 4.5 Customer knowing about Yamaha bikes.

Particulars	No. of respondents	Percentage(%)
Friends	45	45
Advertising	25	25
Media	25	25
Other	5	5
Total	100	100

The above table shows out of 100 respondents 45% of purchaser knowing about the Yamaha By friends, 25% are by the advertisement, 25% of customers are knowing by the media and 5% from others.

Chart no. 4.5 Customer knowing about Yamaha bikes.



#### **Interpretation:**

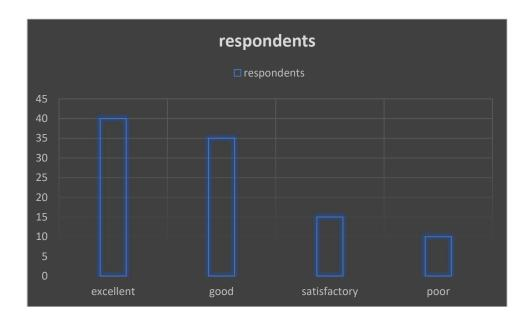
Most of the customer will get information about bikes through friend shows customer of Yamaha bike get influenced by friends followed by advertising then media.

Table no. 4.6 Customer opinion about Yamaha.

Opinion	No. of respondents	Percentage(%)
Excellent	40	40
Good	35	35
Satisfactory	15	15
Poor	10	10
Total	100	100

It is observed from the above table that 40% of the respondent are giving excellent opinion about the Yamaha bike, 35% are giving good opinion,15% are the satisfactory, and the 10% are giving the poor opinion about the Yamaha bikes.

Chart no. 4.6 Customer opinion about Yamaha.



## **Interpretation:**

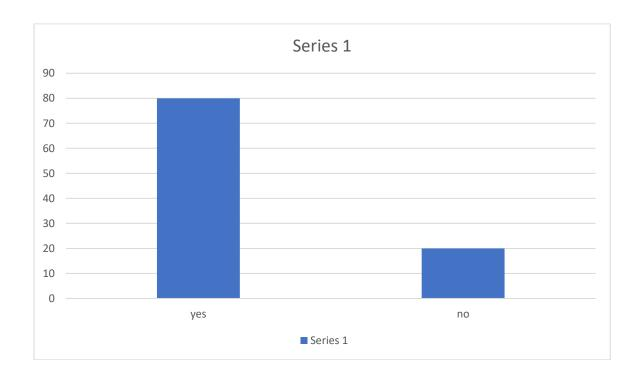
Most of purchaser are giving the excellent opinion with their experience in the bangalore wheels .

Table no. 4.7 The first owner of the bike.

Particulars	No.of respondents	Percentage(%)
Yes	80	80
No	20	20
	100	100

In the above table shows that 80% of customers are the first user of yamaha bike and the rest of them are not.

Chart no. 4.7 The first owner of the bike.



## **Interpretation:**

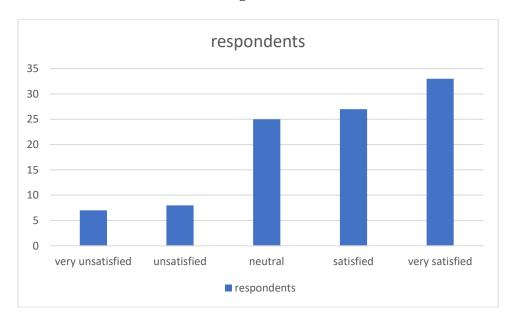
Most of the respondents are the first user compared to the second hand owners.

Table no. 4.8 Factors considering after the first service.

Opinion	No. of respondents	Percentage(%)
Very unsatisfied(VU)	7	7
Unsatisfied(U)	8	8
Neutral(N)	25	25
Satisfied(S)	27	27
Very satisfied(VS)	33	33
Total	100	100

From the above table that after the first service the 33% of respondents are the very satisfied with service, 27% are the satisfied with the showroom service for the bikes

Chart no. 4.8 Factors considering after the first service.



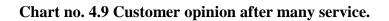
## **Interpretation:**

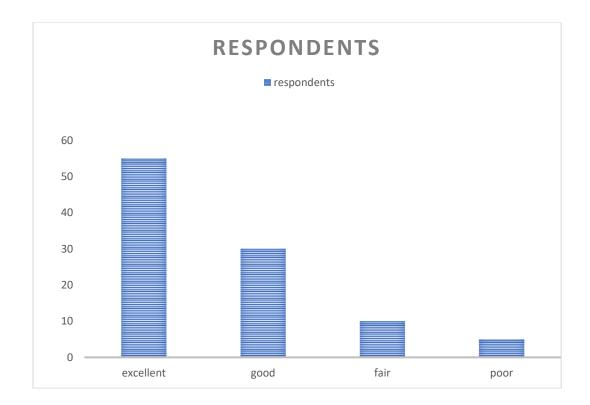
Most of the respondents are satisfied with the service provided by the showroom .

Table no. 4.9 Customer opinion after many service.

Opinion	No.of respondents	Particular
Excellent(E)	55	55
Good (G)	30	30
Fair (F)	10	10
Poor(P)	5	5
Total	100	100

from the above table out of 100 respondents that 55% are giving the excellent opinion about the yamaha bike after the bike service, 30% are giving the good opinion,10% are the satisfactory opinion, and the 5% are giving the poor about the Yamaha bikes after there bike service.





## **Interpretation:**

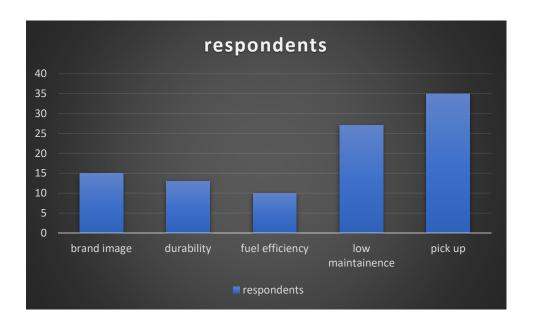
Most of the customers are giving excellent for bike after many services.this shows that company is providing consistence in quality services.

Table no.4.10 Buying influence of customer

Particulars	No.of respondents	Percentage(%)
Brand image	15	15
Durability	13	13
Fuel efficiency	10	10
Low maintainence	27	27
Pick up	35	35
Total	100	100

By the above table we can understand that the 35% of customer buy the Yamaha for the purpose of pickup ,27% for the low maintenance charge, 15% for the brand image of the Yamaha, 13% for the fuel efficiency better mileage of bike, and 13% for the purpose of durability.

Chart no.4.10 Buying influence of customer



#### **Interpretation:**

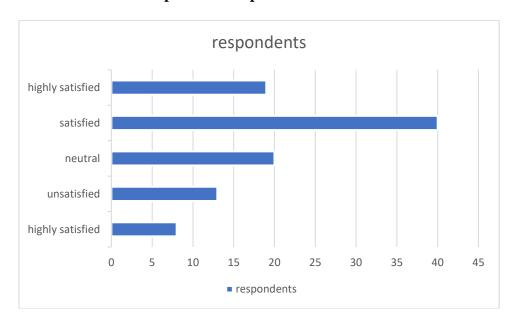
Most of the respondents are purchasing Yamaha bikes for good pickup and low maintainence.

Table no.4.11 Price opinion of respondents on Yamaha bikes.

8
13
20
40
19
100

From the above table we can understand that 8% of respondents are satisfied with price,13% are unsatisfied,20% are neutral,40% are satisfied,19% are highly satisfied.

Chart no.4.11 Price opinion of respondents on Yamaha bikes.



#### **Interpretation:**

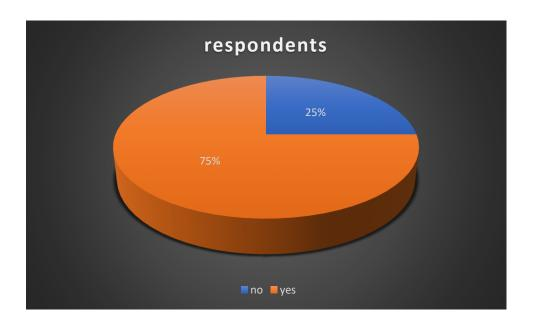
Most the respondents are satisfied with the price of the Yamaha bikes and some are neutral, some highly satisfied.

Table no.4.12 Customer satisfaction about the technology of Yamaha.

Satisfaction	No. of respondents	Percentage(%)
No	25	25
Yes	75	75
Total	100	100

In the above table we can understand that 75% of the respondents are satisfied with the technology of Yamaha,25% are not satisfied.

Chart no.4.12 Customer satisfaction about the technology of Yamaha.



## **Interpretation:**

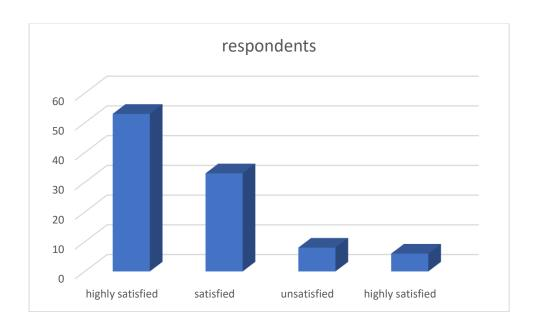
Most of respondents are satisfied with the technology used in the Yamaha showroom.

Table no. 4.13 Performance of the Yamaha bikes

Opinion	No.of respondents	Percentage(%)
Highly satisfied(HS)	53	53
Satisfied(S)	33	33
Unsatisfied(US)	8	8
Highly unsatisfied(HU)	6	6
Total	100	100

By the above table we can understand that 54% of respondents are highly satisfied with performance,33% are satisfied,85 are not satisfied and 6% highly not satisfied.

Chart no. 4.13 Performance of the Yamaha bikes



#### **Interpretation:**

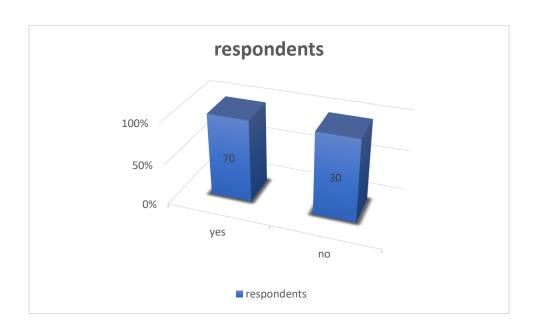
most of the respondents are highly satisfied with the performance of the Yamaha bikes.

Table no.4.14 is yamaha bikes suitable for off road journey.

Opinion	No. of respondents	Percentage
Yes	70	70
No	30	30
	100	100
Total	100	100

From the above table we can understand that 70% are saying yes they are satisfied with the offroad travel in Yamaha bike and 30% are not satisfied.

Chart no.4.14 is yamaha bikes suitable for off road journey.



#### **Interpretation:**

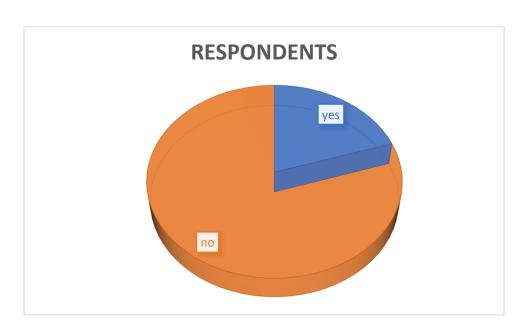
Most the respondents are satisfied with the off road performance of the Yamaha bikes.

Table no. 4.15 Any problem in Yamaha bikes .

Particular	No. of respondents	Percentage
Yes	20	20
Tes	20	20
No	80	80
Total	100	100

By the above table we can understand that 80% of respondents are not facing any problem in bike and 20% are facing with some problem in bike.

Chart no. 4.15 Any problem in Yamaha bikes .



## **Interpretation:**

Most of the respondents are not facing any problem in the Yamaha bike.they are satisfied with the bikes.

Table no.4.16 expectation from the service center.

Particular	No. of respondents	Percentage(%)
Reasonable Charges(RC)	15	15
Trust and Care (TC)	30	30
Professional Quality Service(PQ)	20	20
Immediate Delivery(ID)	28	28
Other specify	7	7
Total	100	100

In this we can see that 15% respondents are expecting reasonable charges,30% are expecting trust and care,20% are expecting professional quality,28% are expecting immediate delivery.

Chart no.4.16 expectation from the service center.



## **Interpretation:**

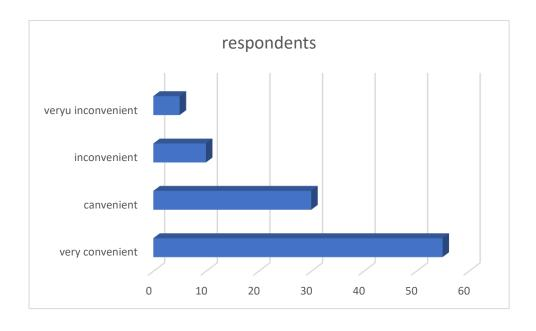
Most of the people are expecting trust and care and immediate delivery from service center in showroom.

Table NO.4.17 Convenient timing of service station.

Particular	No. of respondents	Percentage(%)
Very convenient(vc)	55	55
Convenient(c)	30	30
Inconvenient(ic)	10	10
Very Inconvenient(vi)	5	5
Total	100	100

In the above table we can understand that 55% respondents are very convenient in showroom timings,30% are convenient, where as 10% are inconvenient and 5% are very inconvenient.

**Chart NO.4.17 Convenient timing of service station.** 



## **Interpretation:**

Most of the respondents are very convenient in the timings of the Yamaha shrowroom.

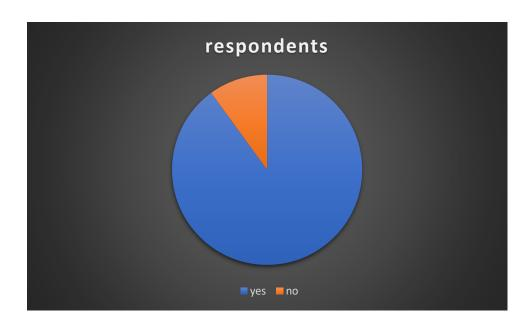
Table no.4.18 About the service provider listens to the complaints.

Particular	No. of respondents	Percentage(%)
Yes	90	90
No	10	10
Total	100	100

In the above table we can understand that 90% of servicers will listen to the customers complaints and 10% will not listen.

.

Chart no.4.18 About the service provider listens to the complaints.



#### **Interpretation:**

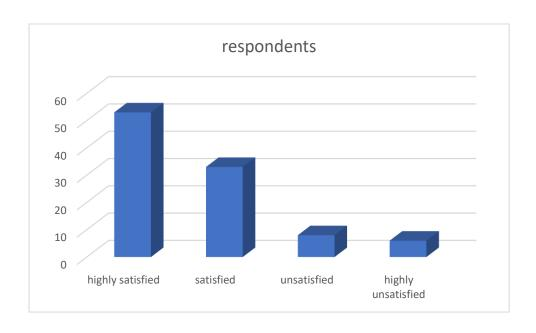
the servicer will patiently listen to the customers complaints at the time of the complaint.

Table no.4.19 greeting of customers by employees and staff

Opinion	No.of respondents	Percentage(%)
Highly satisfied(HS)	53	53
Satisfied(S)	33	33
Unsatisfied(US)	8	8
Highly unsatisfied(HU)	6	6
Total	100	100

By the above table we can understand that 53% respondents are highly satisfied in greeting of them,33% are satisfied,8% are unsatisfied and 6% are highly unsatisfied.

Chart no.4.19 greeting of customers by employees and staff



## **Interpretation:**

Most of the customers are highly satisfied with greeting of the customers by employees and staff.

# CHAPTER – 5 FINDINGS, SUGGESTIONS AND CONCLUSION

#### 5.1 FINDINGS

The data is collected and tabulated in a graphical chart from the analysis and interference

- 44% of the 20-30age group respontdents are buying the Yamaha bike because that is the very good bike for younsters.
- The people who are earning 10000-20000 are interested buying Yamaha bikes.
- According to the survey, the students are purchasing Yamaha bike more than others.
- The 30% of the customers are satisfied with the black colour bike, according to their need and wants.
- The customers are satisfied with the overall quality and service of the bike.
- Our customers are willing to recommend our service and about the product for their friends it will boost the morale of the organization.
- Majority of the respondents feels that Yamaha bike is excellent.
- The majority of the respondents prefers first hand bike.
- Advertisement plays a major role to spread the awareness of the new bike of the company.
- Aftyer the first service the majority responds will feel good after the first service.
- The customers got the trial ride .
- After many services the customers are fully satisfied with the performance of bike.
- The respondents are going to yamaha bikes because of its pickup
- The majority of the customers are satisfied with price charged by showroom
- 75% of the respondents are satisfied with the offroad journy.
- 80% of the respondents feels there is no problem in Yamaha bike.
- Yamaha services is reaching the expectations of the customers.
- 73% of the responds is satisfied with the greeting by employees and staff.

#### **5.2 SUGGESTIONS:**

This report affords a brief image of bangalore wheels the authorized dealer of the Yamaha bikes through the report; attempts have been complete to assess the purpose for customers satisfaction and of, bangalore wheels the authorized dealer of the Yamaha. Some suggestions are as follows:

- 1. To register skilled labors, who can be an asset to meet customers expectation.
- 2. To issue free service coupons to the new customers
- 3. Retaining their customer by providing good service.
- 4. To ensure on time delivery of bike as promised.
- 5. The marketing expenses should be minimized.
- 6. The company must implement the competitive strategy.
- 7. Better to install the media for showing the Yamaha product information.
- 8. Introducing the new sales promotion techniques.

#### 5.3 CONCLUSION

In study, I tried to find out the satisfaction of the goods and services rendered to the customer by the BANGALORE WHEELS Yamaha bike authorized dealer. This study has given a pure image of what customers feel about the goods and services provided by the bangalore wheels. We can obviously say that the product satisfies them as well as facilities provided by the organization. All the customers have a better relationship with the showroom and they are regularly satisfied with the other features of the company as well.

From the following study, we can accomplish that bangalore wheels Yamaha bike dealer been serving its customers exceptionally well has created a better image and trust between its customers with the majority of them being fully satisfied with the showroom goods and services.

Further, it has been detected that the showroom some to improve is a current level of performance. The showroom can use more customer friendly method and train its sale customers towards serving the people in the best possible manner. Customer Retention must be stressed and strategies must be employed to ensure retention, the better relation must be developed with the customers in command to avoid brand switching and safeguard repeated sales.

### **BIBLIOGRAPHY**

CSIKSZENTMIHALYI (2000). Price Premiums and Buyer Behavior. A journal of Evidence of the Effect of Trust Building Technology in Electronic.6(7). p 235-243.

DAILEY & FMI (2000). The temporal context of product involvement. A journal of Journal of Consumer Research.12(5). p 280-285.

D'ESSENC (2001). The theory of planned behavior. A journal of organizational behavior and human decision processes.50(2). p 179-211.

DONTHU & GARCIA (1999). Retail distribution management. A journal of E-commerce and consumer culture.63(9). p 485-487.

HARRISON & ALBERTSONS (2001). The theory of planned behavior. A journal of research methods for business students.41(5). p 201-210.

HENG PATRICK & LOW KIM (2006). The Reasoned Action Approach. A journal of The ANNALS of The American Academy of Political and Social Science.34(7). p 11-27.

HOFFMAN & NOVAK (1996). A consumer Routines and habits. International Journal of Academic Research in Business and Social Sciences.23(2). p 1238-1240.

HSIAO H L (2010). Online grocery retailing. A journal of retail and distribution management.8(5). p 335-352.

KIM & KARPOVA (2010). Marketing and logistics. A journal of Customer Value Perspective.43(3). p 137-147.

LOREK (2001). Shopping on the Internet. A journal of Nature and Operation of Attitudes.13(3). p 27-54.

MCGRAW HILL (1999). Relationship Marketing: the strategy continuum. Journal of the Academy of Marketing Science.67(5). p 252-254.

MOHAMMAD AMIN (2009). Measuring the Involvement Construct. Journal of Consumer Research.8(3). p 341-352.

MOWEN & MINOR (1998). A Study of Internet Banking Services Adoption in the United Kingdom. A Journal of Internet Banking and Commerce.15(11). p 176-187.

MONROE & DODDS, (1988). Customer Satisfaction and Loyalty: A PLS Path Modelling Approach. Journal of Marketing Theory and Practice.24(7). p 221-234.

QUELCH & KLEIN (1996). Involvement in a routine shopping context. British Journal.47(2). p 21 –29.

RAMAN SWATI & RADHIKA NEELA (2005). Perceived Behavioral Control and Locus of Control and the Theory. International Journal of Entrepreneurship Behaviour and Research.32(1). p 28-50.

ROY SUBHADIP (2005). Why Do People Shop? A Journal of Marketing.7(8). p 46-55.

THATHOO RAHUL & KACHERIA RAHIL (2007). Theory of attitude measurement. A Journal of the Academy of Marketing Science.19(2). p 252-254.

www.yamahamotors.com www.yamaha.com www.yamahasports.com

## **ANNEXURE**

# **Questionnaires:**

Dear sir/madam,

I am PUNITH S, a student in MBA of ACHARYA INSTITUTE OF TECHNOLOGY BANGALORE. I am required to submit a project in partial fulfillment of the MBA. The information given by you will be kept confidential.

Respondent's Name:		• • • • • • • • • • • • • • • • • • • •		•••••	
1. Sex	: Male		Female		
2. Age	: 18-20		20-35		
	35-50		50 above		
3. Monthly Income	: Rs7500	- 10000	Rs10	0000 – 20000	
	Rs2000	0 - 30000	Rs3	0000 above	
4. Occupation:	Student Professi		Busine Employ		
	Other sp	ecify:			
5. colour Preference fo	r Yamaha bi	ke			
Red 🔲 Bl	ack	Silver [			
Blue	sh 🗆				
6. How did you come to	know abou	t Yamaha	bikes		
Friend's [		Advertise	ement 🗌		
Media		Others		I	

## 7. Opion about Yamaha bikes

	Excellent	Good	Satisfactory	Poor
Pick up				
Riding				
Comfort				
Road grip				
Technology				
Maintenance				
cost				
Overall				
performance				

ð.	Are	you	tne	IIrst	owner	ΟI	tne	bike.

0	1) yes	
0	2) No	specify

## 9. Rate the following factors you considered after first service

- o 1) Very unsatisfied
- o 2) Unsatisfied
- o 3) Neutral
- o 4) Satisfied
- o 5) Very satisfied

a)	Charges
b)	Reputation
c)	Professional service
d)	Availability of spare parts
e)	Trust and customer care
f)	Quality of service

1	2	3	4	5

10. Rate the staff on the following factors after service			
	Excellen	Good	Fair

Excellen	Good	Fair	Poor

11. What made you buy a Yamaha bikes				
Brand image	Dura	bility		
Fuel efficiency	Low	maintenance		
Pick up				
12. Your price opinion ab	oout Yamaha bike	2		
Highly satisfied				
satisfied				
neutral				
dissatisfied				
highly dissatisfaction				
13. Are you satisfied with	the Technology	of Yamaha		
1) Yes				
2) No 🗆				
14. Are you satisfied with the performance of Yamaha				
1) Very satisfied		2) Satisfied		
3) Somewhat satis	sfied $\square$	4) Dissatisfied	i 🗆	
15. Is your Yamaha bike good on the off roads				
1) Yes	]			
2) No	]			

16. Do you find any problem in Yamaha bike
1) Yes $\Box$
2) No $\Box$
17. Warrange dadien from Warraha Camira Canton
17. Your expectation from Yamaha Service Centers
1) Reasonable Charges $\Box$ 2) Trust and Care $\Box$
3) Professional Quality Service   4) Immediate Delivery
5) Other specify
18. How convenient is the timing of the service station
1) Very convenient $\square$ 2) Convenient $\square$
3) Inconvenient   4) Very Inconvenient
19. Was the service advisor ready to listen to your complaints
1) Yes
2) No $\Box$
20. rate the level of customer satisfaction towards greeting by employees and staff 1) Highly satisfaction
2) Satisfaction
3) Un-satisfaction
4) Highly unsatisfied

PUNITH S	
Survey conducted by,	
	(Signature)
Place:	
Date:	
providers to improve and enhance their se	ervices to suit their customer's requirements.
Thank you for the time you have spared for	or the interview. Your suggestions will enable service
21. Any suggestion to the improvement of	of Yamana dikes



# ACHARYA INSTITUTE OF TECHNOLOGY DEPARTMENT OF MBA INTERNSHIP WEEKLY REPORT (16MBAPR407)

Name of the Student: Punith S

Internal Guide: Prof. Arundhi K L

USN No: 1AY16MBA52

Specialization: Finance and Market

Title of the Project: A Study On Customer Satisfaction Towards Yamaha Bike

Company Name: Bangalore wheels

Week	Work undertaken	External Guide Signature	Internal Guide Signature
15-01-18 to 20-01-18	Orientation with the company. Collection of secondary data relating to industry and organization.	Swell	da
22-01-18 to 27-01-18	Orientation with functional department of the organization and detailed study of department.	Sund	2
29-01-18 to 03-02-18	Finalization of problem area of the study and finalization of research objectives and methodology.	Suld	3
05-02-18 to 10-02-18	Finalization of data collection questionnaire instruments and formats. Etc	Sull	4 0
12-02-18 to 17-02-18	Collection of primary data from the restaurants by administrating the questionnaire.	Suzul	5

19-02-18 to	Discussion with the external guide and internal		6 1
24-02-18	guide. Formation of hypothesis. Classification and analysis of collected data.	Sucret	col
26-02-18 to 03-03-18	Compilation of research data and interpretation of data.	Suzll	7
05-03-18 to 10-03-18	Data analysis and Finalization Of report.	Curoll	8
12-03-18 to 17-03-18	Finalization of project report and approval of draft by company and college guide.	Surell	9 A
19-03-18 to 24-03-18	Report submission to the Institution.	Sund	10





HOD en jet

Head of the Department
Department of MBA
Acharya Institute of Technology
Soldevanahlii, Bangalore-560 107